

Rhopoint ID Application Notes

CLARIFYING PLASTICS



Analysing the use of clarifying agents for obtaining transparent plastic parts

Overview

For many end-use products including food packaging, medical devices and transparent household and cosmetic containers, Polypropylene (PP) is a natural choice over many other materials due to its low cost, excellent mechanical properties and easy processing.

However, neat PP is translucent or opaque due to the particular semicrystalline arrangement of the polymer chains which presents an obstacle for its use in applications requiring maximal seethrough quality. By using so-called 'clarifying agents' as additives, the optical transparency of PP and several other commodity polymers can be conveniently improved to, essentially, match that of glass or amorphous plastics, without compromising its superior mechanical properties.



The image shows two PP samples: one containing a clarifying agent (right) and the other in its neat, unblended form (left).

The image viewed through the sample features the highest contrast and sharpness of details.


The resulting transparent characteristics of PP are strongly dependent on a number of factors; most importantly: the specific clarifier used, its concentration and processing temperature. To ensure an optimal trade-off between the required transparency and cost increase via the use of expensive additives, haze and other transparency metrics are commonly measured during process development and production phases.

OTHER APPLICATION NOTES:

- Surface roughness and bulk scatter
- Taber abrasion
- PET bottles
- Distance haze
- Blister packaging

Rhopoint ID enables this analysis with an unprecedented level of detail and precision.



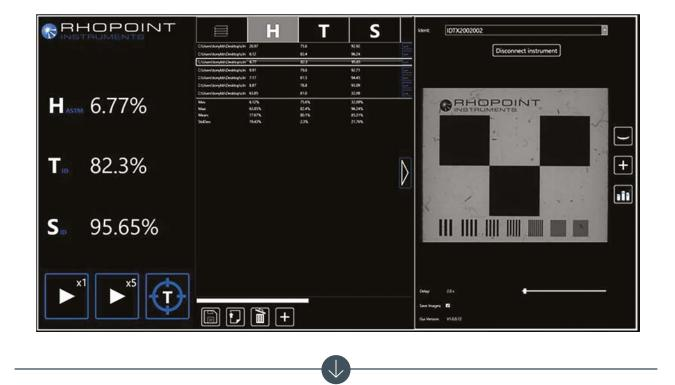


STEP 1: The samples are mounted directly onto the ASTM spacer adaptor on the measurement **GRATICULE**.

Ten injection-molded PP plaques were used to analyse the effect of a varying content of a sorbitol-based clarifying agent on the resulting transparency. Each sample was individually tested using Rhopoint ID-L to provide the respective values of Haze (H_{1D}), Sharpness (S) and Visible Transmittance (VT).

Reference measurements of ASTM Haze (H_{ASTM}) were performed using a sphere-based ASTM D1003 haze-meter.

STEP 2: Rhopoint ID-L software allows to observe and quantify the changes in optical transparency.



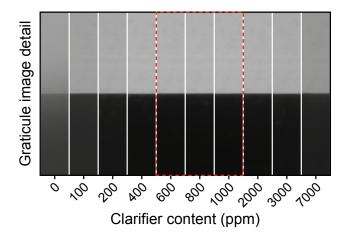
STEP 3: Images and data are collected for all samples.

Exemplary images and data for two PP plaques: neat and optimally clarified

Key:

H_{ID}=Haze (ID) S=Sharpness VT=Visible transmission HASTM=Haze (ASTM) NEAT UNCLARIFED PP **PP+CLARIFIER** (800PPM) RHOPOINT 64.0 5.3 HID: HID: S: 35.3 S: 96.8 VT: 87.4 VT: 81.5 69.1 6.4 HASTM: HASTM:

Data below shows zoomed-in views of the graticule, haze (ID and ASTM), sharpness and visible transmittance for PP samples with varying clarifier content. The sample range featuring exhibiting maximal transparency is highlighted.

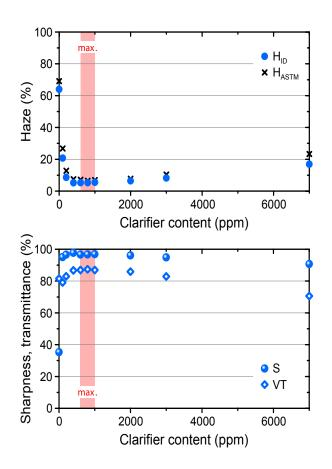


Maximum transparency (i.e. lowest haze and highest sharpness and visible transmittance) is observed for a narrow, 600–1000 ppm concentration range of the clarifier, as shown by the highlighted data regions.

A close correspondence is found for the ID- and ASTM haze data.

Comparison of data and graticule images confirms that the quantitative analysis correlates closely with the visual perception of transparency.

Sharpness and Haze(%) vs Clarifier (ppm)



In addition to the measurements above, Rhopoint ID-L can provide a more sophisitcated analysis of transparency that is outside the capabilities of sphere-based haze meters.

Identification and elimination of local defects

This includes common defects such as dust, scratches and processing imperfections. By virtue of being an imaging-based technique, data can be obtained for the entire graticule or its individual regions to provide spatially-averaged or local values.

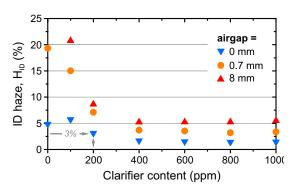
Analysis of airgap-specific transparency

Can be used to determine optimal, application-specific material formulations and processing conditions, as well as establish transparency benchmarking.

The example below shows haze for clarified PP at different 'airgap' distances.

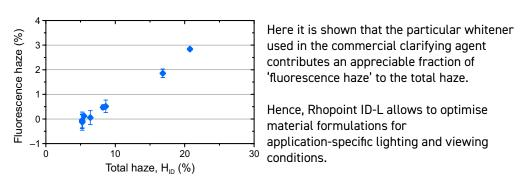
If the material is intended to be used in contact for packaging applications and an upper limit of haze = 3% is required then the analysis determines the optimal clarifier content of 200 ppm.

In comparison, sphere-based hazemeter measurements provide an airgapidependent optimal value of 800 ppm. Hence, Rhopoint ID-L enables substantial cost savings by allowing to minimise the use of expensive additives.



Analysis of fluorescence impact on transparency

Can be used in the case of whiteners and fluorophores employed as additives in, e.g. packaging and cosmetics industry sectors.



The example below shows haze values measured with white and filtered light.

Fluorescence haze vs total haze for PP samples with varying clarifier content.

Further details and examples can be found in the article in Macromolecular Materials & Engineering.

Features of the Rhopoint ID




KEY FEATURES

- Measurement of Haze, Transmission and Optical Sharpness in one fast measurement
- ✓ Captured images provide confirmation of change in Optical characteristics during dosing
- Increased sensitivity of image-based measurement compared to ASTM sphere based method
- Rhopoint ID-L software allows comparison of sample data and images
- \checkmark Sample movement between measurement ports not required
- \checkmark Permits changes to be determined quickly and effectively during formulation or in-process
- Faster more discriminative measurement providing higher accuracy and sensitivity
- Easily compare multiple sample measurements on screen

FULL PRODUCT DETAILS

VIEW DATA SHEET



We offer two options for you to try out the Rhopoint ID before buying.

Online demonstration: Online presentation of the Rhopoint ID with your samples measured LIVE on Zoom, TEAMS or Skype. Includes consultation with an application specialist.

Factory sample testing: Send in samples of your material for testing and receive a comprehensive test report.

Arrange a demo

Ready to receive a quote?

Click here

Rhopoint Instruments Ltd

Rhopoint House, Enviro 21 Park, Queensway Ave S, St Leonards, TN38 9AG, UK

1

2

T: +44 (0)1424 739 622 E: sales@rhopointinstruments.com www.rhopointinstruments.com



Rhopoint Americas Inc. 1000 John R Road, Suite 209, Troy, MI, 48083, United States

T: 1.248.850.7171 E: sales@rhopointamericas.com www.rhopointamericas.com Rhopoint Instruments GmbH An der Kanzel 2 D-97253 Gaukönigshofen, Deutschland

T: +49 (0)9337 900-4799 E: info@rhopointinstruments.de www.rhopointinstruments.de

All images are for illustrative purposes only

E&OE ©Rhopoint Instruments Ltd. February 2022